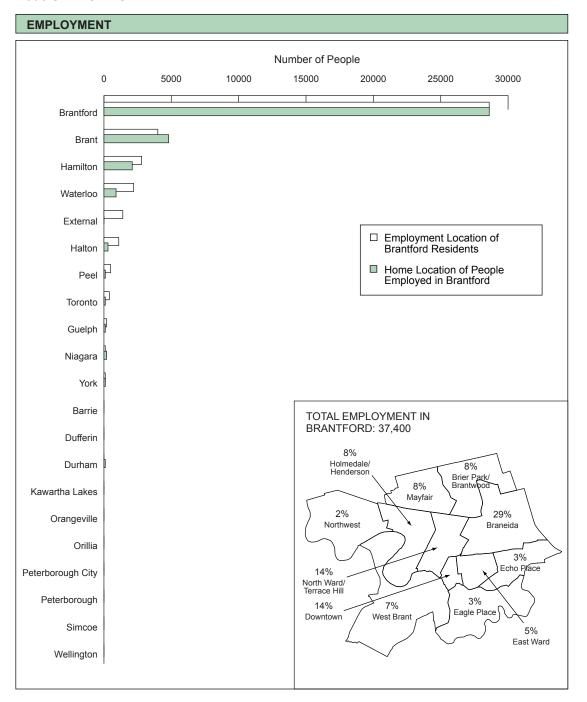
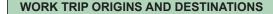
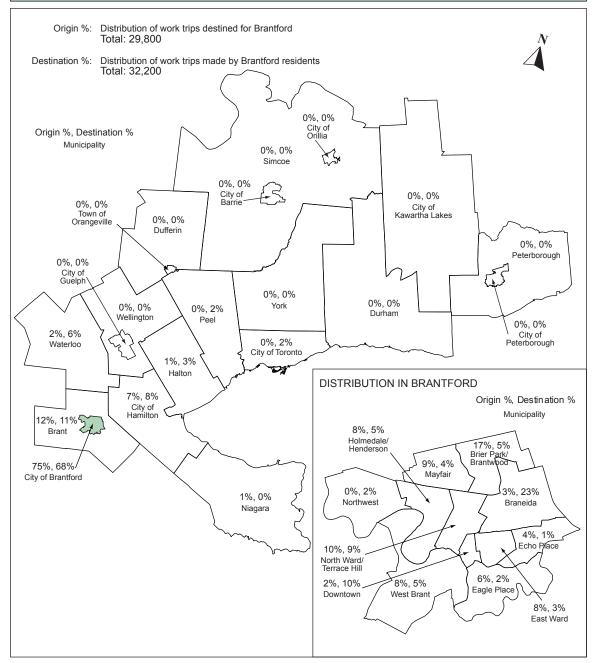
CITY OF BRANTFORD

2006 STATISTICS







CITY OF BRANTFORD

DEMOGRAPHIC CHARACTERISTICS

TOTAL NUMBER	R OF HOU	SEHOLD	S:	35,600 n/a n/a	
Dwelling Type	House 77% n/a n/a		Townhou 5% n/a n/a	se A	Apartment 18% n/a n/a
Household Size (persons)	1 24% n/a n/a	2 37% n/a n/a	3 17% n/a n/a	4 15% n/a n/a	5+ 8% n/a n/a
No. of Available Vehicles	0 11% n/a n/a	1 41% n/a n/a	2 37% n/a n/a	3 8% n/a n/a	2% n/a n/a
Household Averages	Persons 2.5 n/a n/a	Workers 1.3 n/a n/a	Drivers 1.7 n/a n/a	Vehicles 1.5 n/a n/a	Trips/Day 5.9 n/a n/a

TOTAL P	OPULATION	: 8	8,800 n/a n/a					Employn	nent Statu	s
		Transit	Lice	nced			Full	Part	Work a	at Home
Р	opulation	Pass		/ers	Studer	nt	time	time	F/T	P/T
Male	42,000	3%	7	1%	20%	-	44%	7%	2%	1%
	n/a	n/a		n/a	n/a		n/a	n/a	n/a	n/a
	n/a	n/a		n/a	n/a		n/a	n/a	n/a	n/a
Female	46,800	5%	6	5%	20%		30%	12%	1%	1%
romaio	n/a	n/a		n/a	n/a		n/a	n/a	n/a	n/a
	n/a	n/a		n/a	n/a		n/a	n/a	n/a	n/a
	On su	irvey day	: Mac	le work	trip		86%	53%	45%	29%
							n/a	n/a	n/a	n/a
							n/a	n/a	n/a	n/a
Age	Media	an	0-10	11-	15	16-25	5	26-45	46-64	65+
Ü	40.	<u>.</u> 7	13%	7	7%	11%)	25%	25%	17%
	n/		n/a		n/a	n/a		n/a	n/a	n/a
	n,	'a	n/a	r	n/a	n/a	1	n/a	n/a	n/a
Daily trips	/Person (age	11+):	2.7 n/a n/a							



TRAVEL PATTERNS

TRIPS MADI	E BY RESI	DENTS OF	CITY OF B	RANTE	ORD								
			Trii	Purpo	se Category			Mode of Travel					
Time Period	Trips	% of 24 hr.	HB-W	HB-S	HB-D	N-HB		Auto Driver	Auto Passng.	Local Transit	GO Train	Walk & Cycle	Other
6 - 9 a.m.	4 2,20 0 n/a	20.0% n/a	48% n/a	20% n/a	20% n/a	13% n/a		69% n/a	13% n/a	3% n/a	n/a	10% n/a	6% n/a
24 hours	n/a 210,800 n/a	n/a	n/a 28% n/a	n/a 9% n/a	n/a 44% n/a	n/a 19% n/a		n/a 72% n/a	n/a 18% n/a	n/a 2% n/a	n/a 0% n/a	n/a 5% n/a	n/a 3% n/a
	n/a		n/a	n/a	n/a	n/a		n/a	n/a	n/a	n/a	n/a	n/a
Percentage of	trips made v	within district:	6-9 a.m. =	75% n/a n/a	24 hours =	78% n/a n/a	Median Trip Length (km)	3.2 n/a n/a	3.0 n/a n/a	3.4 n/a n/a	91.8 n/a n/a		

TRIPS TO CI	TY OF BR	ANTFORD										
Time Period	Trips	% of 24 hr.	D Work	estination School	Purpose Home	Other	Auto Driver	Auto Passng.	Mode of 1 Local Transit	Fravel GO Train	Walk & Cvcle	Other
6 - 9 a.m.	41,300 n/a n/a	19.4% n/a n/a	46% n/a n/a	23% n/a n/a	7% n/a n/a	24% n/a n/a	67% n/a n/a	13% n/a n/a	3% n/a n/a	n/a n/a	10% n/a n/a	7% n/a n/a
24 hours	212,800 n/a n/a		14% n/a n/a	5% n/a n/a	40% n/a n/a	41% n/a n/a	72% n/a n/a	18% n/a n/a	2% n/a n/a	n/a n/a	5% n/a n/a	3% n/a n/a



