# **TOWN OF AJAX**

### **DEMOGRAPHIC CHARACTERISTICS**

Persons

3.1

TOTAL NUMBER OF HOUSEHOLDS:

Dwelling Type House Townhouse Apartment 9% 81% 10% Household Size 3 5+ (persons) 13% 27% 22% 24% 14% 0 No. of Available 4+ Vehicles 4% 32% 49% 11%

Workers Drivers

2.0

1.6

28,600

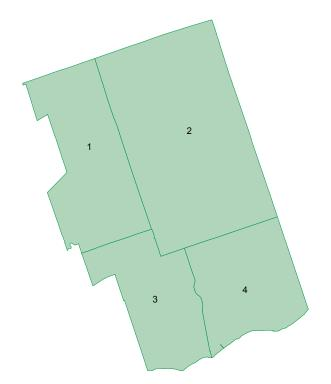
Vehicles

1.8

Trips/Day

6.8

TOTAL	POPULATION	l: 8 <sup>-</sup>	7,700							
	Population	Transit Pass	Driv	nced /ers	Studer	nt i	Full	Part time	work a	t Home P/T
Male	42,600	8%	7	0%	25%		47%	6%	4%	1%
Female	e 45,100	8%	6	3%	25%		35%	11%	2%	1%
	On su	ırvey day	: Mac	le work	trip		85%	54%	33%	21%
Age	Medi	an_	0-10	11-	15	16-25	2	26-45	46-64	65+
	36	.8	15%	8	%	12%		30%	25%	9%
Daily tr	rips/Person (age	11+):	2.6							



### TRAVEL PATTERNS

Household

Averages

TRIPS MADE	BY RESI	DENTS OF	TOWN OF	AJAX									
			Trip	Purpo	se Categor	У				Mode of 7	ravel		
Time Period	Trips	% of 24 hr.	HB-W	HB-S	HB-D	N-HB		Auto Driver	Auto Passng.	Local Transit	GO Train	Walk & Cycle	Other
6 - 9 a.m.	48,000	24.8%	48%	22%	20%	10%		63%	14%	4%	7%	10%	2%
24 hours	193,200		33%	12%	40%	15%		68%	16%	4%	4%	6%	2%
Percentage of t	trips made v	vithin district:	6-9 a.m. =	42%	24 hours =	= 44%	Median Trip Length (km)	5.4	3.7	8.6	36.7		

TRIPS TO TO	WN OF A	JAX										
			D	estination	Purpose		Auto	Auto	Mode of T	<b>Fravel</b> GO	Walk	
Time Period	Trips	% of 24 hr.	Work	School	Home	Other	Driver	Passng.	Transit	Train	& Cycle	Other
6 - 9 a.m.	33,300	19.8%	37%	31%	9%	23%	62%	16%	4%	1%	14%	4%
24 hours	168,500		11%	6%	49%	34%	68%	17%	3%	2%	7%	2%

### **LEGEND**

2006 TTS







## **DEMOGRAPHIC CHARACTERISTICS**

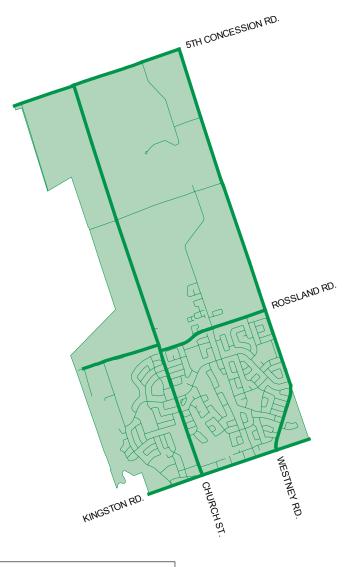
TOTAL NUMBER OF HOUSEHOLDS: 7,300 Dwelling Type House Townhouse Apartment 6% 90% 4% Household Size 3 5+ (persons) 11% 17% 25% 28% 19% 0 No. of Available 4+ Vehicles 3% 26% 55% 14% Household Persons Workers Drivers Vehicles Trips/Day Averages 3.3 1.8 2.2 1.9 7.5

TOTAL	L POPULATION	l: 24	1,300						
Male	Population 44,000	Transit Pass		/ers_	Student	Full time	Part time	F/T	t Home P/T
iviale	11,800	8%	00	8%	28%	45%	7%	5%	-
Female	e 12,500	9%	62	2%	29%	35%	10%	2%	1%
	On su	urvey day:	: Mad	le work t	rip	87%	56%	37%	*
Age	Medi	an	0-10	11-1	5 16	6-25	26-45	46-64	65+
	34	.5	16%	11%	6	13%	31%	24%	5%
Daily tr	rips/Person (age	e 11+):	2.7						

### TRAVEL PATTERNS

TRIPS MADE	BY RESI	DENTS OF	TOWN OF	AJAX	- WARD 1								
			Trip	Purpo	se Categor	y				Mode of 7			
Time Period	Trips	% of 24 hr.	HB-W	HB-S	HB-D	N-HB		Auto Driver	Auto Passng.	Local Transit	GO Train	Walk & Cycle	Other
6 - 9 a.m.	14,500	26.7%	45%	25%	20%	10%		62%	13%	4%	6%	11%	3%
24 hours	54,300		33%	14%	39%	14%		66%	17%	3%	4%	7%	2%
Percentage of tr	rips made v	vithin district:	6-9 a.m. =	21%	24 hours =	= 14%	Median Trip Length (km)	5.7	3.6	5.1	36		

TRIPS TO TO	WN OF A	JAX - WARI	0 1				
			D	estination	Purpose		<b>Mode of Travel</b> Auto Auto Local GO Walk
Time Period	Trips	% of 24 hr.	Work	School	Home	Other	Driver Passng. Transit Train & Cycle Other
6 - 9 a.m.	6,400	18.3%	21%	41%	17%	20%	52% 18% 3% * 22% 49
24 hours	34,800		6%	8%	67%	20%	64% 18% 3% 3% 10% 29



### **LEGEND**

2006 TTS







### **DEMOGRAPHIC CHARACTERISTICS**

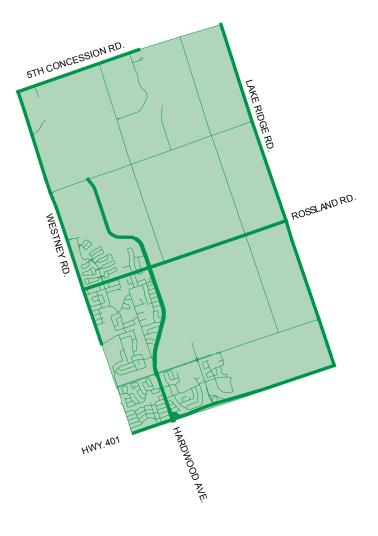
TOTAL NUMBER OF HOUSEHOLDS: 8,400 Dwelling Type House Townhouse Apartment 87% 12% Household Size 3 5+ (persons) 26% 23% 27% 16% 0 No. of Available 4+ Vehicles 3% 34% 48% 13% Household Persons Workers Drivers Vehicles Trips/Day Averages 3.3 1.8 2.1 1.8 7.1

TOTAL P	OPULATION	: 27	7,600						
P Male	opulation 13,200	Transit Pass 10%	Licer Driv		Student 27%	Full time 52%	Part time	work a F/T 2%	s at Home P/T
Female	14,300	8%	59	9%	26%	38%	10%	2%	*
	On su	ırvey day	: Mad	e work t	rip	85%	59%	35%	*
Age	Media 33.	_	0-10 18%	11-15 8%		-25 2%	26-45 35%	46-64 22%	65+ 5%
Daily trips	s/Person (age	11+):	2.6						

### TRAVEL PATTERNS

TRIPS MADE	BY RESIDENTS OF	TOWN OF	AJAX	- WARD 2								
		Trip	o Purpo	se Categor	у				Mode of			
Time Period	Trips % of 24 hr.	HB-W	HB-S	HB-D	N-HB		Auto Driver	Auto Passng.	Local Transit	GO Train	Walk & Cycle	Other
6 - 9 a.m.	15,700 26.2%	48%	21%	20%	12%		60%	15%	5%	8%	9%	3%
24 hours	60,000	35%	12%	37%	16%		66%	16%	4%	5%	6%	2%
Percentage of t	rips made within district:	6-9 a.m. =	26%	24 hours =	= 25%	Median Trip Length (km)	7.6	4.7	13.4	37.4		

TRIPS TO TO	WN OF A	JAX - WARI	2									
			D	estination	Purpose		Auto	Auto	Mode of Local	<b>Fravel</b> GO	Walk	
Time Period	Trips	% of 24 hr.	Work	School	Home	Other	Driver	Passng.	Transit	Train	& Cycle	Other
6 - 9 a.m.	11,300	19.0%	28%	40%	10%	22%	55%	19%	7%	*	13%	6%
24 hours	59,300		9%	8%	43%	41%	66%	19%	4%	2%	6%	2%



### **LEGEND**

2006 TTS







### **DEMOGRAPHIC CHARACTERISTICS**

Persons

2.7

TOTAL NUMBER OF HOUSEHOLDS: 5,200 Dwelling Type House Townhouse Apartment 8% 77% 15% Household Size 3 5+ (persons) 17% 34% 17% 23% 9% 0 No. of Available 4+ Vehicles 6% 32% 47%

Workers Drivers

2.0

1.5

Vehicles

1.8

Trips/Day

6.5

TOTAL PO	PULATION	<b>l</b> : 1	4,400						
Po	ppulation	Transit Pass		nced vers	Student	Fu tim	ll Part	ment Statu Work a F/T	s at Home P/T
Male	7,300	7%	7	<b>'</b> 4%	22%	46	% 6%	3%	1%
Female	7,100	9%	7	70%	22%	35	% 15%	1%	1%
	On si	urvey day	/: Mad	de work t	trip	84	% 45%	36%	44%
Age	Medi	an	0-10	11-1	5 1	6-25	26-45	46-64	65+
	43	.5	10%	79	6	15%	20%	34%	14%
Daily trips/	Person (age	e 11+):	2.6						



### TRAVEL PATTERNS

Household

Averages

TRIPS MADE	BY RESI	DENTS OF	TOWN OF	AJAX -	- WARD 3								
			Trip	Purpo	se Categor	v				Mode of 7	<b>Fravel</b>		
Time Period	Trips	% of 24 hr.	HB-W	HB-S	HB-D	N-HB		Auto Driver	Auto Passng.	Local Transit	GO Train	Walk & Cycle	Other
6 - 9 a.m.	7,400	21.7%	49%	23%	20%	7%		67%	11%	3%	7%	9%	2%
24 hours	33,900		31%	11%	42%	16%		72%	16%	3%	3%	6%	1%
Percentage of to	rips made v	vithin district:	6-9 a.m. =	20%	24 hours =	= 24%	Median Trip Length (km)	4.1	3	3.5	35.1		

TRIPS TO TO	WN OF A	JAX - WARI	D 3									
			D	estination	Purpose		Auto	Auto	Mode of Local	<b>Fravel</b> GO	Walk	
Time Period	Trips	% of 24 hr.	Work	School	Home	Other	Driver	Passng.	Transit	Train	& Cycle	Other
6 - 9 a.m.	10,700	23.4%	63%	8%	5%	24%	79%	12%	2%	1%	6%	1%
24 hours	45,600		21%	2%	31%	46%	75%	17%	2%	1%	5%	1%

### **LEGEND**

2006 TTS



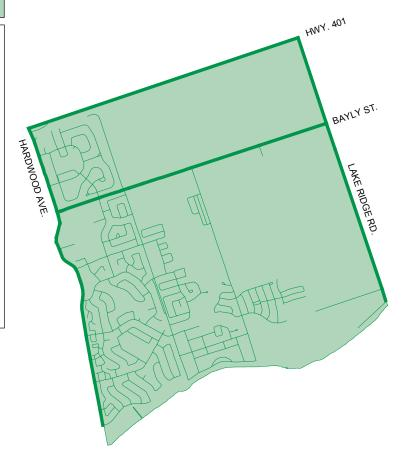




### **DEMOGRAPHIC CHARACTERISTICS**

TOTAL NUMBER OF HOUSEHOLDS: 7,700 Dwelling Type House Townhouse Apartment 9% 69% 21% Household Size 3 5+ (persons) 16% 35% 20% 19% 10% 0 No. of Available 4+ Vehicles 3% 34% 46% 9% Household Persons Workers Drivers Vehicles Trips/Day Averages 2.8 1.9 1.7 5.9

TOTAL	POPULATION	l: 21	,500							
	Population	Transit Pass	Licen Drive		Student	Fi t <u>tin</u>		ployr Part time	nent Status Work a F/T	
Male	10,300	5%	72	2%	20%	45	5%	6%	5%	1%
Female	11,200	8%	63	1%	21%	32	2%	10%	2%	1%
	Made	e work	trip	ip 85%		51%	27%	*		
Age	Medi	an _	0-10	11-1	5 1	16-25	26-4	5	46-64	65+
	39	.9	15%	79	%	9%	29°	%	26%	14%
Daily trip	os/Person (age	e 11+):	2.5							



### TRAVEL PATTERNS

TRIPS MADE	BY RESIDENTS OF	TOWN OF	AJAX -	WARD 4										
Trip Purpose Category								Mode of Travel						
Time Period	Trips % of 24 hr.	HB-W	HB-S	HB-D	N-HB		Auto Driver	Auto Passng.	Local Transit	GO Train	Walk & Cycle	Other		
6 - 9 a.m.	10,500 23.3%	50%	20%	19%	11%		63%	14%	5%	8%	9%	2%		
24 hours	45,000	31%	10%	43%	15%		70%	16%	3%	4%	6%	2%		
Percentage of t	rips made within district:	6-9 a.m. =	19%	24 hours =	= 13%	Median Trip Length (km)	5	3.9	7.8	37.2				

TRIPS TO TOWN OF AJAX - WARD 4											
Destination Purpose						<b>Mode of Travel</b> Auto Auto Local GO Walk					
Time Period	Trips	% of 24 hr.	Work	School	Home	Other		Other			
6 - 9 a.m.	5,000	17.4%	22%	46%	8%	24%	53% 16% 4% * 23%	4%			
24 hours	28,800		5%	8%	66%	21%	67% 15% 3% 3% 9%	2%			

### **LEGEND**

2006 TTS





