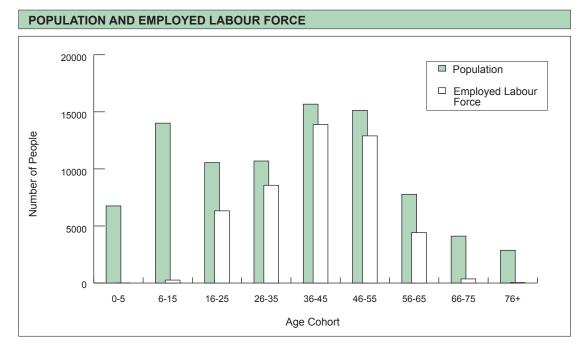
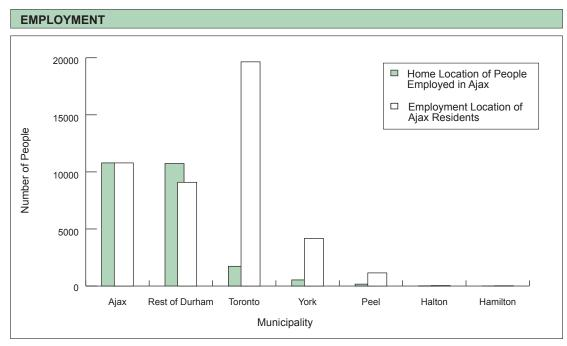
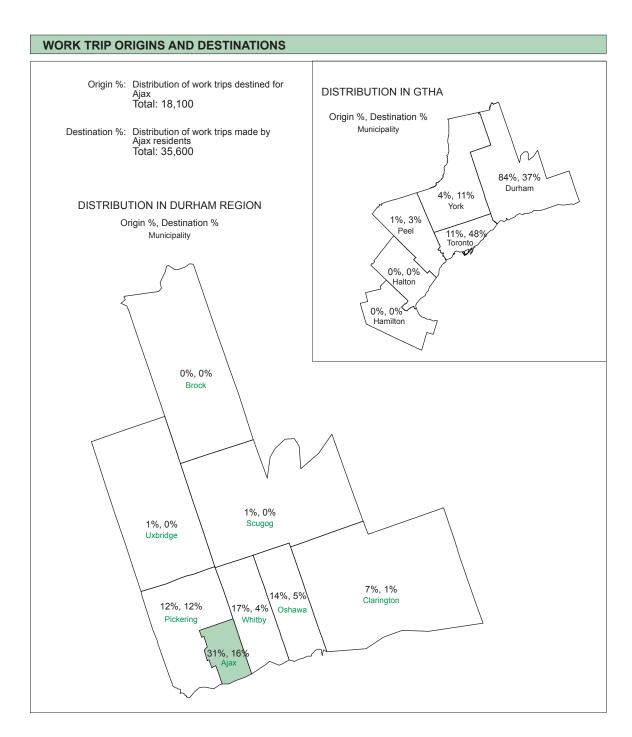
TOWN OF AJAX

2006 STATISTICS







TOWN OF AJAX

REGIONAL MUNICIPALITY OF DURHAM

DEMOGRAPHIC CHARACTERISTICS

TOTAL NUMBE	R OF HOU		28,600 23,200 21,000 11,600			
Dwelling Type	House 81% 78% 79% 86%	9	9% 8% 7% n/a	se	10% 14% 14% 14% 14%	
Household Size (persons)	1 13% 13% 11% 9%	2 27% 25% 26% 29%	22% 20% 22% 19%	24% 28% 27% 30%	5+ 14% 13% 13% 12%	
No. of Available Vehicles	0 4% 4% 5% 4%	32% 33% 34% 35%	49% 49% 49% 49%	11% 11% 10% 10%	4+ 4% 3% 2% 3%	
Household Averages	Persons 3.1 3.1 3.1 3.1 3.1	Workers 1.7 1.7 1.7 1.7	<u>Drivers</u> 2.0 2.0 1.9 1.9	Vehicles 1.8 1.7 1.7 1.8	Trips/Day 6.8 7.0 6.5 7.1	

TOTAL POPULATION:		l:	87,700 71,200 64,900 35,800								
				Employment Status							
	Population		enced rivers	Full- Time	Part- Time	Work at Home	Student				
Male	42,600 34,500 31,500 17,800		70% 68% 66% 68%	47% 50% 51% 57%	6% 5% 4% 5%	4% 3% 1% 1%	25% 26% 25% 25%				
Female	45,100 36,800 33,400 18,100		63% 60% 59% 57%	35% 35% 35% 32%	11% 10% 11% 13%	3% 2% 1% 2%	25% 27% 25% 24%				
	Median	0-10	11-15	16-25	26-45	46-64	65+				
Age	36.9 34.1 31.7 28.1	15% 18% 21% 20%	8% 9% 8% 8%	12% 11% 10% 15%	30% 36% 40% 39%	24% 18% 15% 11%	9% 7% 6% 5%				
Daily trip	os/Person (age	e 11+):	2.6 2.8 2.6 2.6	Dai	0.77 0.79 0.80 0.77						

TRAVEL PATTERNS

			Trip Purpose Category					Mode of Travel					
Time Period	Trips	% of 24 hr.	HB-W	HB-S	HB-D	N-HB		Auto Driver	Auto Passng.	Local Transit	GO Train	Walk & Cycle	Other
6 - 9 a.m.	48,000 39,600 33,400 18,800	24.9% 24.3% 24.7% 24.9%	48% 48% 52% 59%	22% 23% 21% 19%	20% 19% 17% 15%	10% 11% 10% 6%		63% 62% 64% 63%	14% 13% 13% 9%	4% 4% 5% 9%	7% 8% 7% 7%	10% 10% 10% 10%	2% 3% 3% 3%
24 hours	193,200 162,700 135,200 75,300		33% 31% 35% 36%	12% 12% 12% 12%	40% 40% 38% 37%	15% 16% 15% 15%		68% 69% 71% 66%	16% 16% 15% 15%	4% 3% 3% 5%	4% 4% 4% 4%	6% 6% 6% 7%	2% 2% 2% 2%
Percentage of t	rips made v	within district:	6-9 a.m. =	42% 41% 39% 35%	24 hours =	45% 46% 42% 38%	Median Trip Length (km)	5.4 5.4 6.5 6.5	3.7 3.4 3.8 5.1	8.6 4.0 3.8 3.8	36.7 36.0 36.0 36.0		

TRIPS TO A	JAX) o o tim o ti o m	Durmana				Mode of	Travel		
Time Period	Trips	% of 24 hr.	Work	estination School	Home	Other	Auto Driver	Auto Passng.	Local Transit	GO Train	Walk & Cycle	Other
6 - 9 a.m.	33,300 27,600 22,500 15,400	19.8% 19.0% 19.5% 23.3%	37% 38% 43% 51%	31% 33% 31% 33%	9% 7% 6% 4%	23% 22% 20% 12%	62% 60% 61% 56%	16% 15% 15% 12%	4% 4% 6% 9%	1% 0% *	14% 14% 14% 12%	4% 6% 4% 12%
24 hours	168,500 145,300 115,200 65,900		11% 11% 13% 16%	6% 7% 7% 10%	49% 47% 50% 48%	34% 35% 31% 26%	68% 68% 70% 64%	17% 17% 16% 15%	3% 2% 3% 6%	2% 3% 2% 2%	7% 7% 7% 8%	2% 2% 2% 5%

