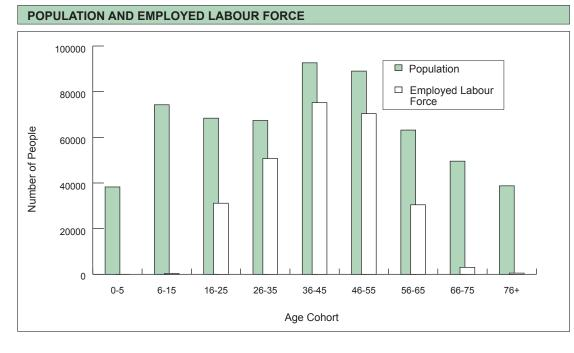
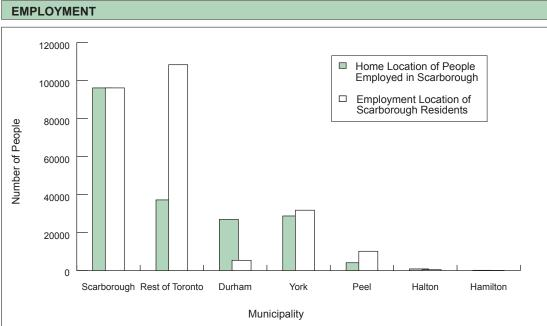
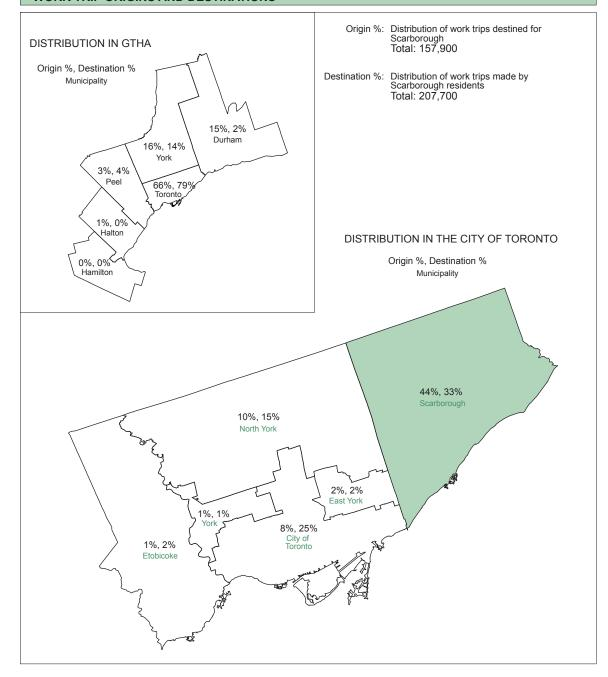
CITY OF TORONTO - FORMER CITY OF SCARBOROUGH 2006 STATISTICS





WORK TRIP ORIGINS AND DESTINATIONS



CITY OF TORONTO - FORMER CITY OF SCARBOROUGH

DEMOGRAPHIC CHARACTERISTICS

TOTAL NUMBE	R of ho	USEHOLD		203,600 194,400 184,500 160,700		TOTAL	POPULATIO	N:	582,000 557,200 531,300 471,600				
Dwelling Type	Hous	House Townhous			Apartment					E	Employm	ent Status	
	55% 56%	58% 55% 56% 68%			34% 40% 37% 32%	Male	Populatior 279,500 270,300		cenced privers 66% 67%	Full- Time 40%	Part- Time 6%	Work at Home	Student 25% 26%
Household Size	1	2	3	4	5+		256,900		67%	44% 43%	6%	2%	26%
(persons) No. of Available	18% 19% 18% 14%	29% 28% 28% 30%	20% 20% 19% 20% 2	19% 20% 21% 22% 3	13% 13% 13% 13% 4+	Female	232,100 302,500 286,900 274,300 239,600		70% 51% 52% 51% 53%	56% 30% 33% 31% 39%	5% 9% 10% 9% 10%	1% 2% 1% 1% 1%	24% 22% 23% 24% 21%
Vehicles	18% 18% 18% 12%	48% 47% 47% 44%	28% 28% 29% 33%	6% 6% 5% 8%	1% 1% 1% 3%	Age	Median 39.9 36.1 34.4 31.1	0-10 13% 14% 14% 14%	11-15 7% 6% 6% 7%	16-25 12% 13% 14% 18%	26-45 27% 32% 34% 33%	46-64 23% 20% 19% 19%	65+ 17% 13% 12% 8%
Household Averages	Persons 2.9 2.9 2.9 2.9 2.9	Workers 1.4 1.4 1.4 1.6	Drivers 1.7 1.7 1.7 1.8	Vehicles 1.3 1.3 1.3 1.4	Trips/Day 5.5 5.7 5.6 6.3	Daily trip	Daily trips/Person (age 11+): 2.2 2.3 2.3 2.3						

TRAVEL PATTERNS

			Trip Purpose Category						Mode of Travel							
Time Period	Trips	% of 24 hr.	HB-W	HB-S	HB-D	N-HB		Auto Driver	Auto Passng.	Local Transit	GO Train	Walk & Cycle	Othe			
6 - 9 a.m.	272,900 269,200 247,100 236,100	24.3% 24.2% 23.9% 24.8%	48% 51% 51% 64%	23% 23% 25% 19%	20% 18% 15% 11%	10% 9% 8% 6%		51% 53% 51% 54%	14% 14% 13% 10%	23% 21% 23% 25%	2% 2% 2% 2%	8% 9% 9% 8%	2% 1% 2% 1%			
24 hours	1,124,900 1,113,400 1,033,400 950,600		33% 34% 34% 39%	13% 13% 14% 13%	40% 38% 38% 34%	14% 14% 14% 14%		57% 59% 57% 59%	17% 17% 17% 14%	19% 17% 18% 19%	1% 1% 1% 1%	6% 5% 6% 6%	1% 1% 1% 1%			
Percentage of	trips made	within district:	6-9 a.m. =	52% 51% 50% 46%	24 hours =	54% 54% 54% 53%	Median Trip Length (km)	5.6 5.7 5.9 6.0	4.4 4.4 4.7 4.9	9.6 8.8 8.7 9.5	20.4 20.2 19.2 19.5					

TRIPS TO SCARBOROUGH Destination Purpose							Mode of Travel						
Time Period	Trips	% of 24 hr.	Work	School	Home	Other	Auto Driver	Auto Passng.	Local Transit	GO Train	Walk & Cycle	Other	
6 - 9 a.m.	230,200 223,000 197,600 174,600	21.6% 21.2% 20.6% 20.4%	46% 50% 49% 61%	26% 26% 29% 24%	7% 6% 4% 3%	21% 18% 17% 12%	58% 59% 56% 59%	15% 14% 14% 10%	15% 15% 16% 18%	0% 0% 0% 0%	10% 10% 11% 11%	2% 2% 2% 2%	
24 hours	1,064,300 1,052,800 957,500 854,300		15% 16% 15% 17%	7% 7% 7% 7%	45% 45% 46% 48%	33% 32% 31% 28%	59% 61% 59% 60%	17% 17% 17% 14%	16% 15% 16% 16%	1% 1% 1% 1%	6% 6% 7%	1% 1% 1% 1%	

