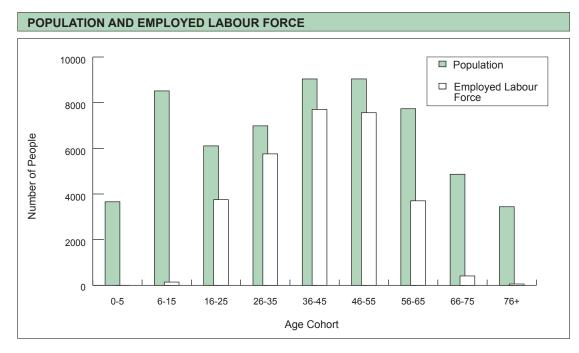
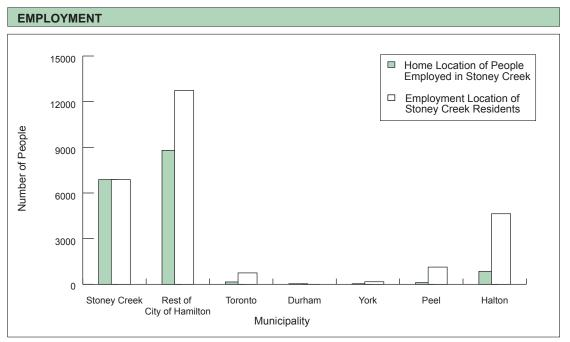
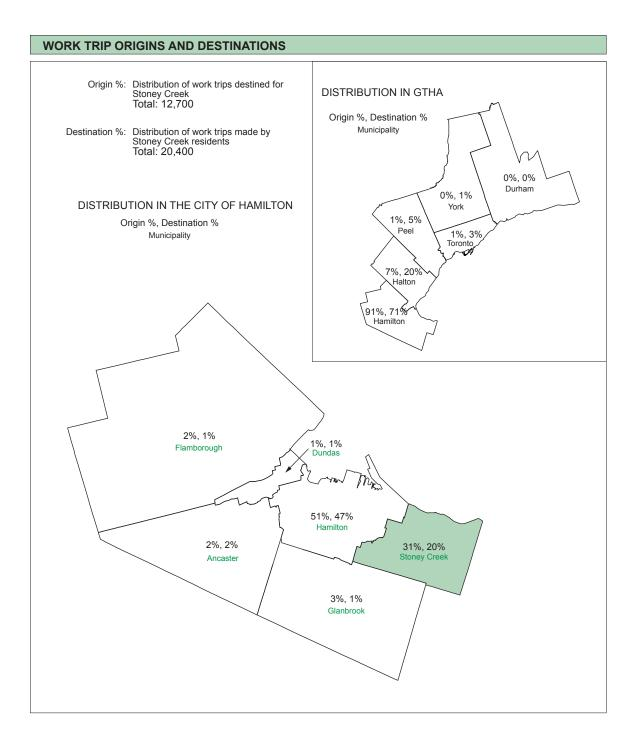
## **STONEY CREEK AREA**

#### 2006 STATISTICS







# STONEY CREEK AREA

### **DEMOGRAPHIC CHARACTERISTICS**

TOTAL NUMBE	R OF HOU	S:	21,200 19,700 18,200 14,000			
Dwelling Type	Hous 75% 78% 75% 81%	e	12% 6% 9% n/a	ise	Apartment 13% 16% 16% 19%	
Household Size (persons)	1 15% 15% 17% 10%	2 35% 30% 31% 31%	3 20% 19% 18% 18%	18% 22% 23% 27%	5+ 12% 13% 12% 13%	
No. of Available Vehicles	0 6% 6% 6% 6%	1 32% 31% 36% 33%	2 46% 46% 44% 42%	3 12% 12% 11% 14%	4+ 4% 5% 3% 4%	
Household Averages	Persons 2.8 2.9 2.9 3.1	Workers 1.5 1.5 1.5 1.5 1.5	2.0 2.0 1.9 2.0	Vehicles 1.8 1.8 1.7 1.8	7rips/Day 6.0 6.6 6.1 7.3	

TOTAL POPULATION:		l:	59,400 57,300 52,000 42,800								
			Employment Status								
Male	Population 29,300 28,300 25,700		enced rivers 72% 73% 72%	Full- Time 43% 45% 49%	Part- Time 5% 6% 5%	Work at Home 4% 2% 2%	Student 23% 25% 23%				
Female	21,300 30,200 29,100 26,400 21,500	70% 67% 67% 64% 58%		52% 31% 32% 28% 29%	4% 12% 12% 14% 10%	1% 2% 2% 1% 1%	25% 23% 24% 23% 25%				
Age	Median 39.8 38.4 34.2 31.5	0-10 13% 13% 16% 15%	11-15 7% 8% 7% 9%	16-25 10% 13% 14% 15%	26-45 27% 28% 33% 33%	26% 23% 20% 19%	65+ 15% 14% 11% 8%				
Daily trip	os/Person (age	e 11+):	2.5 2.6 2.6 2.6	Daily work trips/Worker:							

### TRAVEL PATTERNS

TRIPS MADE	BY RES	IDEN IS OF	STONEY	CREEK									
	Trip Purpose Category							Mode of Travel					
Time Period	Trips	% of 24 hr.	HB-W	HB-S	HB-D	N-HB		Auto Driver	Auto Passng.	Local Transit	GO Train	Walk & Cycle	Other
6 - 9 a.m.	28,300 28,300 23,700 18,900	22.3% 21.6% 21.2% 20.1%	52% 50% 55% 59%	22% 25% 24% 22%	18% 17% 15% 13%	8% 8% 6% 6%		70% 70% 69% 69%	11% 11% 13% 11%	2% 2% 2% 7%	1% 0% 1% *	7% 9% 7% 7%	9% 9% 9% 7%
24 hours	127,000 130,900 111,600 94,100		31% 30% 33% 30%	11% 13% 11% 13%	42% 42% 41% 41%	16% 16% 15% 16%		74% 73% 70% 68%	15% 17% 19% 18%	2% 2% 2% 4%	0% 0% 0% *	4% 4% 4% 6%	4% 4% 4% 4%
Percentage of	trips made v	within district:	6-9 a.m. =	37% 32% 35% 29%	24 hours =	= 32% 29% 32% 31%	Median Trip Length (km)	6 4	4.9 4.4 4.7 4.7	8.3 6.5 9.0 7.7	55.8 55.5 56.6		

TRIPS TO STONEY CREEK  Destination Purpose							Mode of Travel						
Time Period	Trips	% of 24 hr.	Work	School	Home	Other	Auto Driver	Auto Passng.	Local Transit	GO Train	Walk & Cycle	Other	
6 - 9 a.m.	19,600 17,800 15,200 12,500	19.6% 17.8% 17.3% 16.5%	44% 46% 49% 59%	29% 29% 26% 24%	7% 8% 7% 6%	20% 17% 18% 12%	63% 63% 65% 67%	13% 12% 13% 12%	2% 2% 2% 3%	* * *	10% 14% 11% 10%	11% 10% 10% 9%	
24 hours	100,300 100,000 88,000 75,400		13% 12% 13% 13%	6% 6% 5% 7%	53% 55% 54% 53%	28% 27% 28% 28%	71% 71% 70% 67%	16% 16% 19% 18%	2% 2% 2% 3%	0% 0% 0% *	5% 6% 5% 7%	5% 4% 4% 5%	

